Electronic Supplementary Material (ESI) for Chemical Science. This journal is © The Royal Society of Chemistry 2014

Supplementary Information for

Ultrafast and Reversible Thermochromism of Conjugated Polymer Material Based on Assembling of Peptide Amphiphiles

Hui Guo,^{*a*} Jinming Zhang,^{*a*} David Porter,^{*b*} Huisheng Peng,^{*a*} Dennis W. P. M. Löwik,^{*c*} Yu Wang,^{*a*} Zhidong Zhang,^{*a*} Xin Chen^{*a*} and Zhengzhong Shao^{**a*}

^{*a*} State Key Laboratory of Molecular Engineering of Polymers, Advanced Materials Laboratory, Department of Macromolecular Science, Fudan University, Shanghai 200433, People's Republic of China

^b Department of Zoology, University of Oxford, South Parks Road, Oxford OX1 3PS, United Kingdom

^c Institute for Molecules and Materials, Radboud University Nijmegen, Heyendaalseweg 135, 6525 AJ Nijmegen, The Netherlands

Additional Data:

Fig. S1 Mechanical properties of PA-PDA fibres and gels.

Fig. S2 Color transition between temperatures 25 - 100 °C and 25 - 200 °C.

Fig. S3 Raman spectra of PA-PDA membrane at temperatures 30 °C and 80 °C, red 6 times, blue 6 times.

Fig. S4 Thermogravimetry analysis (TGA) of PA-PDA materials.

Fig. S5 DSC data of PA-PDA (C25-GAGAGAGY) at temperature from -80 °C to 200 °C.

Fig. S6 DSC data of PA-PDA (C₂₃-GAGAGAGY), with heating and cooling rate 10 K/s.

Video S1 was taken with a hot air blow moving left and right over a PA-PDA fibre.

Video S2 was taken with PA-PDA membrane attached on a piece of aluminum foil.

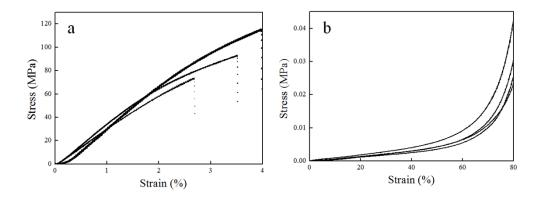


Fig. S1 Mechanical properties of PA-PDA fibres (a, tensile test, tensile modulus 3 GPa) and gels (b, compression test, compression modulus 10 kPa). Different curves in a) and b) mean multiple measurements.




Fig. S2 Color transition between temperatures 25 - 100 °C and 25 - 200 °C. The materials still have obvious reversibility even heated to 200 °C.

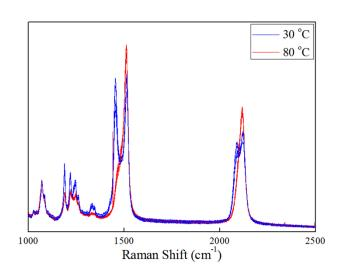


Fig. S3 Raman spectra of PA-PDA membrane at temperatures 30 °C and 80 °C, red 6 times, blue 6 times.

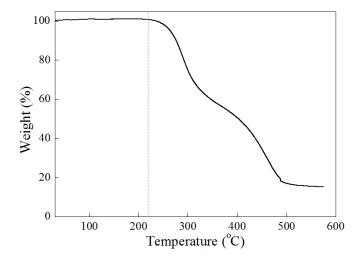


Fig. S4 Thermogravimetry analysis (TGA) of PA-PDA materials, indicating no thermal degradation below 200 °C.

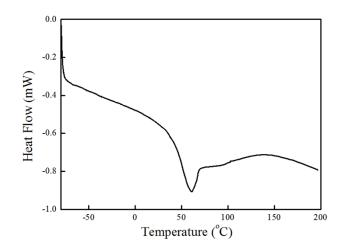


Fig. S5 DSC data of PA-PDA (C₂₅-GAGAGAGY) at temperature from -80 °C to 200 °C. Only one peak (excluding water peak) at 60 °C appeared.

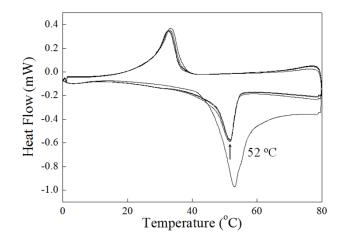


Fig. S6 DSC data of PA-PDA (C_{23} -GAGAGAGY), with heating and cooling rate 10 K/s. The repeated endothermic peaks appeared at 52 °C.